



Catalog No. 8-2022 Extreme-100











#### **Quality Management System and Product Type Approval:**

#### Statement of LIMITED WARRANTY

Purchaser and YOKE expressly agree that YOKE's warranty with respect to sale of its products is LIMITED solely to YOKE's choice of repair, replacement or refund of the purchase price of any product.

Purchaser and YOKE expressly agree that the remedies provided in this section are the purchaser's exclusive remedies in connection with the purchase or use of the product. Purchaser and YOKE expressly agree that in no event shall YOKE be liable for any incidental or consequential damages in connection with the purchase or use of the product.

All other warranties, including express warranties and the implied warranties of merchantability and fitness for a particular purpose are hereby disclaimed. Purchaser hereby waives all other warranties, rights and remedies arising by law or otherwise including, but not limited to, express warranties, the implied warranty of merchantability, any implied warranties arising from course of performance, course of dealing or usage of trade, and implied warranty of fitness for a particular purpose. Additionally, yoke hereby disclaims any of its obligations or liabilities arising from statute, warranty, contract, tort or negligence. Any modification made to yoke products will void the limited warranty where applicable, and will also void any third party accreditations that may apply such as abs, dnv, etc.

Complete Agreement: This Warranty between purchaser and YOKE is complete. All prior or contemporaneous discussions, representations and/or understanding are merged into this Warranty.

All prior or contemporaneous agreements between the parties are superseded by this Warranty. Choice of Law: Any dispute about the interpretation of this Warranty shall be governed by the laws of Taiwan, The Republic of China.

The Period of Warranty: Shall start from the date of delivery of the product to the customer and shall cover a period of 12 months.

Resolution of Disputes: Purchaser and YOKE expressly agree that any dispute arising out of the purchase, use or operation of the purchased product shall, upon written notice to the other party, be resolved through binding arbitration. The arbitration shall be governed by the then existing rules of the Arbitration Association of The Republic of China. The location of any arbitration shall be Taichung, Taiwan, The Republic of China. The substantive laws of The Republic of China shall govern the arbitration to the extent they are not in conflict with the then existing rules of the Arbitration Association of The Republic of China. In no event shall YOKE beliable for incidental or consequential damages as part of the arbitration award. The award, decision, or filing rendered by the arbitration shall be final, and judgment may be entered upon it in accordance with the applicable law in any court having appropriate jurisdiction.

YOKE INDUSTRIAL CORP.





## Quality Control, Testing, and Detecting during manufacturing

YOKE runs a constant and strict production facility with quality control in every manufacturing stage from raw materials to the completed product. YOKE is an ISO 9001 certified company and has Type Approval by the major international authorities from Deutsche Gesetzliche Unfallversicherung (DGUV), ABS, API, and DNV. YOKE has achieved CNLA certification - Chinese National Laboratory Accreditation which ensures a quality research and development (R&D) department and unsurpassed product engineering.

#### Magnaflux Crack Detection:

All forged components are individually magnaflux detected after heat treatment.

#### Proof Load Testing:

YOKE Yellow Points are proof load qualified to 2.5 times the Working Load Limit within 1% permanent deformation.

#### Dynamic Fatigue Testing:

Batch samples of YOKE Yellow Points are Dynamic Fatigue Tested to 20,000 cycles at 1.5 times the Working Load Limit.

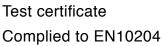
#### Ultimate Breaking Load Testing:

Batch samples are tested in a static tensile testing machine until failure. Minimum ultimate force equals to the Working Load Limit times safety factor.

#### Spectrographic Analysis:

To assure of the proper metallurgy content of all raw materials.







DANGER: Overhead lifting presents a very real danger of severe injury or loss of life if lifting equipment is not used properly.Please read and understand all of these instructions prior to using any lifting sling or sling assembly. Sling should only be used by qualified persons who are responsible for the sling selection, inspection and use.

# Grade 100 Chain Sling Components

	WORK	ING LOAD	LIMITS IN T	ONNES ac	c. to PAS 10	061		
90	0°		<i>x B</i>	4 lege	B	Choke endless sling		
Load Factor	1	1.4	1	2.1	1.5	1.6		
For Chain Size mm	tonnes	β 0 - 45° α 0 - 90°	45° - 60° 90° - 120°	β0-45° α0-90°	45° - 60° 90° - 120°			
6	1.4	2.0	1.4	2.9	2.1	2.2		
7	1.9	2.7			1.9	4.0	2.9	3.0
8	2.5	3.5	2.5	5.3	3.8	4.0		
10	4.0	5.6	4.0	8.4	6.0	6.4		
13	6.7	9.4	6.7	14.1	10.1	10.7		
16	10.0	14.0	10.0	21.0	15.0	16.0		
20	16.0	22.4	16.0	33.6	24.0	25.6		
22	19.0	26.5	19.0	39.9	28.5	30.4		
26	26.5	37.1	26.5	55.7	39.8	42.4		
32	40.0	56.0	40.0	84.0	60.0	64.0		

\*\*Safety factor 4:1 above limits are valid for standard use and equally loaded slings. Properly use and maintaince of your YOKE chain slings will give long life and enable you to carry out your lifting operations efficiently and safely.

Warning: Never exceed a vertical sling angle of 60°





#### SAFE USE

- Never load in excess of the rated capacity for the application.
- Keep a record of all slings in use.
- User should remove all twists from a chain leg before lifting and, should never knot a chain.
- Always use YOKE shortening hook or clutch when chain slings should be shortened.
- Always inspect to insure that chain is free from damage or wear before use.
- Always inspect all sling components prior to each use.
- Ensure that chain is protected from any sharp corners on the load.
- Ensure that the master link articulates freely on the hook of the crane or other lifting appliance.
- Never tip load hooks. The load should always be supported correctly in the bowl of the hook.
- Always use the correct size sling for the load, allowing for the included angle and the possibility of unequal loading.
- Personnel must keep all body parts from between the sling and the load, and from between the sling and the crane/ hoist hook. Persons shall never ride the chain sling/rope sling or web sling or the load during lifting or while suspended. Persons must stand clear of all loads while lifting or while suspended. During lifting, with or without the load, personnel must be alert for possible snagging of the load or the chain sling.

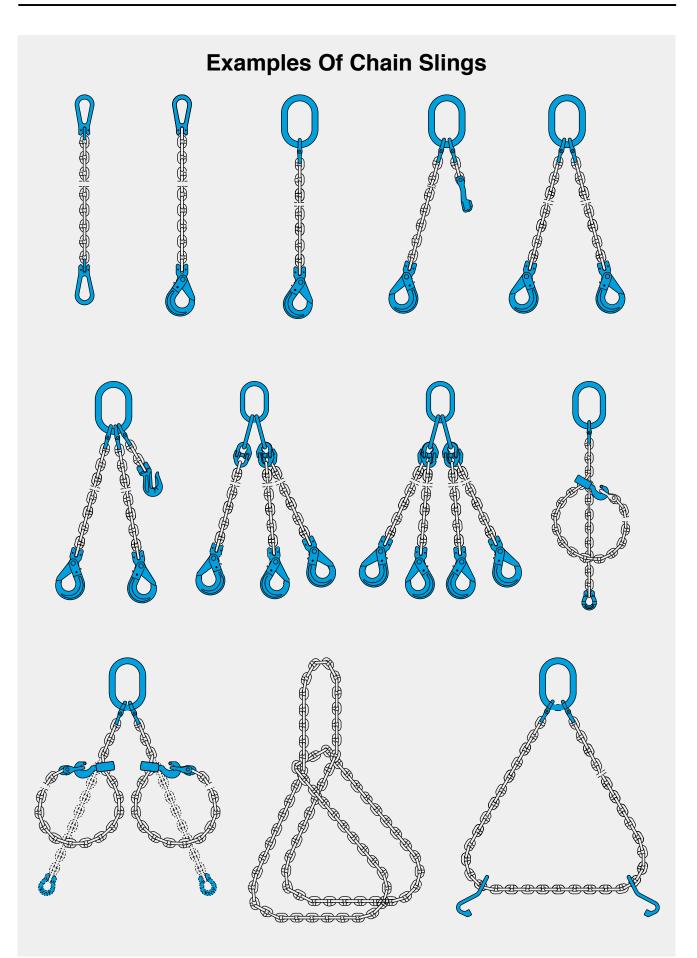
#### MAINTENANCE

- A thorough examination should be carried out by a competent person at intervals at least every year or more frequently according to statutory regulations, type of use and past records.
- Chains with bent links or with cracks or gouges in the link should be replaced, as should deformed components such as bent master links, deformed hooks and any fittings showing signs of damage.
- Chain and components wear should never exceed 10% of the original dimensions.
- Once a chain sling has been overloaded it must be taken out of service.
- Store chain slings on a properly designed rack. They should not be left lying on the floor where they may suffer mechanical or corrosion damage or may be lost.

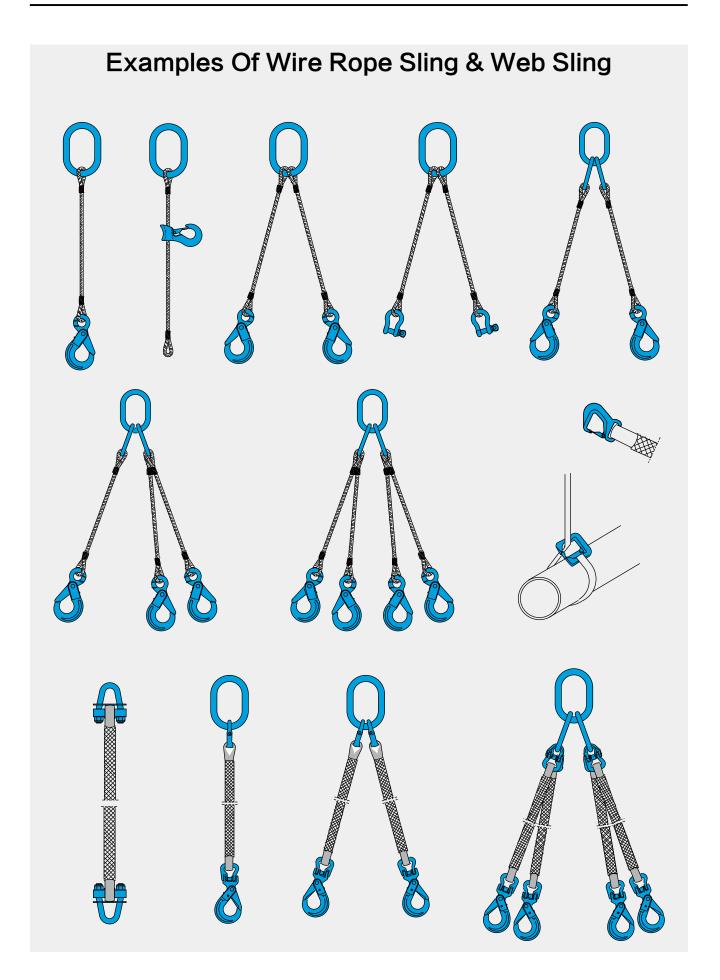
#### LIMITATION ON USE

- YOKE alloy chain or chain slings should not be used in acid or caustic solutions nor in heavily acidic or caustic laden atmospheres. The high tensile strength of the heat treated alloy material in alloy steel chains and components is susceptible to hydrogen embrittlement when exposed to acids.
- YOKE slings must not be heat-treated, galvanized, plated, coated or subject to any process involving heating or pickling. Each of these processes can have dangerous effects and will invalidate the manufacturer certificate.
- YOKE slings may be used at temperatures between -40°C to 200°C with no reduction in the working load limit . The use of YOKE chain slings within the permissible temperature range in the table below does not require any permanent reduction in working load limit when the chain sling is returned to normal temperatures. A sling accidentally exposed to temperatures in excess of the maximum permissible should be withdrawn form service immediately and returned to the distributor for thorough examination.
- When using YOKE slings in exceptionally hazardous conditions, the degree of hazard should be assessed by a competent person and the Working Load **Reduction in Working** Limit adjusted accordingly. Examples are Sling temperature (F) Sling temperature (C) Load Limit lifting of potentially dangerous loads such -40°F to 400°F -40℃ to 200℃ None as molten metals, corrosive materials or 400°F to 550°F 200℃ to 300℃ 10% fissile material and including certain 550°F to 750°F 300℃ to 400℃ 25% offshore activities. Above 750°F Above 400℃ Do not use.


















В

A

D



- Quenched and Tempered Alloy Steel.
- At least 25% greater WLL than traditional G80 products.
- Manufactured in accordance with ASTM A952/A952M, ASME B30.9, ASME B30.26, EN 1677-4 and OSHA 1910.184.
- Certified by DGUV GS-OA-15-05.
- Proof Load tested at 2.5 times the WLL with certification for each batch manufactured.
- Design Factor 5:1.
- Fatigue rated to 20,000 cycles at 1.5 times the WLL.
- Tempering temperature at a minimum of 400°C.
- Welded Master Link designed for 1-2 legs Chain, Wire Rope and Webbing Slings.
- Each link is marked with batch number that links to the test certificate with full tracebility to raw materials.



#### X-001 Welded Master Link


Item No.	Code No.	Fo Grade Chain	e 100	WLL β 0-45°	Proof Load	Used to single hook according to DIN 15401 No.	Dime	ensions	(mm)	N.W.
		1-leg	2-leg	tonnes	kN		D	Α	В	kg
X-001-13	AD-13	6,7,8	6	2.8	69	2.5	13	120	60	0.4
X-001-16	AD-16	10	7,8	4.0	98	6.0	16	160	90	0.7
X-001-19	AD-19	13	10	6.7	164	6.0	19	160	90	1.1
X-001-22	AD-22	13	10	8.9	208	8.0	22	180	100	1.6
X-001-25	AD-25	16	13	11.5	282	10.0	25	210	115	2.4
X-001-251	AD-251	16	13	11.5	282	16.0	25	275	145	3.1
X-001-28	AD-28	16	13	13.0	319	16.0	28	275	145	3.9
X-001-281	AD-281	16	13	13.0	319	8.0	28	190	100	2.8
X-001-32	AD-32	20	16	17.1	417	16.0	32	275	145	5.1
X-001-36	AD-36	22	20	24.0	588	20.0	36	285	155	6.9
X-001-40	AD-40	26	22	28.1	688	20.0	40	300	160	8.9
X-001-45	AD-45	26	26	38.3	938	25.0	45	340	180	12.8
X-001-50	AD-50	32	26	45.0	1103	32.0	50	350	195	16.6

#### Sub-links SPEC for X-007.Items in grey area are not for sale individually.

X-001-161	AD-161	10	7,8	4.0	98	-	16	140	70	0.6
X-001-361	AD-361	22	20	24.0	588	-	36	275	145	6.6
X-001-401	AD-401	26	22	28.1	688	-	40	260	130	7.8
X-001-601	AD-601	32	32	65.0	1593	-	60	410	220	27.9
X-001-701	AD-701	-	-	85.0	2083	-	70	400	200	37.7







- Quenched and Tempered Alloy Steel.
- At least 25% greater WLL than traditional G80 products.
- Manufactured in accordance with ASTM A952/A952M, ASME B30.9, ASME B30.26, EN 1677-4 and OSHA 1910.184.
- Certified by DGUV GS-OA-15-05.
- Proof Load tested at 2.5 times the WLL with certification for each batch manufactured.
- Design Factor 5:1.
- Fatigue rated to 20,000 cycles at 1.5 times the WLL.
- Tempering temperature at a minimum of 400°C.
- Welded Master Link designed for 3-4 legs Chain, Wire Rope and Webbing Slings.
- Each link is marked with batch number that links to the test certificate with full tracebility to raw materials.



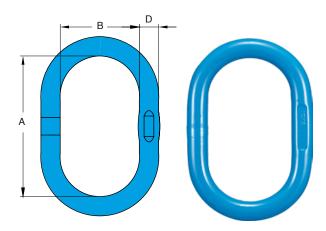
#### X-007 Welded Master Link Assembly

Item No.	Assembled with	For Grade 100 Chain (mm)	WLL β 0-45°	Proof Load	Used to single hook according to DIN 15401 No.		Din	nensio	ons (n	nm)		N.W.
		3 and 4-leg	tonnes	kN		D	А	В	d	а	b	kg
X-007-19	AD-19 +2 AD-161	7,8	5.3	130	6	19	160	90	16	140	70	2.4
X-007-25	AD-251+2 AD-19	10	8.9	218	16	25	275	145	19	160	90	5.2
X-007-28	AD-28 +2 AD-22	10	12.9	316	16	28	275	145	22	180	100	7.1
X-007-32	AD-32 +2 AD-25	13	17.0	417	16	32	275	145	25	210	115	10.0
X-007-36	AD-361+2 AD-281	16	23.6	578	16	36	275	145	28	190	100	12.2
X-007-40	AD-40 +2 AD-32	16	28.1	688	20	40	300	160	32	275	145	19.2
X-007-45	AD-45 +2 AD-36	20	38.3	938	25	45	340	180	36	285	155	26.5
X-007-50	AD-50 +2 AD-401	22	45.0	1103	32	50	350	195	40	260	130	33.9









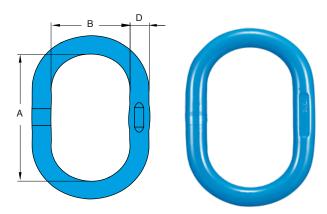
- Quenched and Tempered Alloy Steel.
- At least 25% greater WLL than traditional G80 products.
- Manufactured in accordance with ASTM A952/A952M, ASME B30.9, ASME B30.26, EN 1677-4 and OSHA 1910.184.
- Proof Load tested at 2.5 times the WLL with certification for each batch manufactured.
- Design Factor 4:1.
- Fatigue rated to 20,000 cycles at 1.5 times the WLL.
- Tempering temperature at a minimum of 400°C.
- Welded Master Link designed for 1-2 legs Chain, Wire Rope and Webbing Slings.
- Each link is marked with batch number that links to the test certificate with full tracebility to raw materials.

#### X-002 Welded Master Link

Item No.	Code No.	Grad	or e 100 ı (mm)	WLL β 0-45°	Proof Load	Used to single hook according to DIN 15401 No.	Dime	nsions	(mm)	N.W.
-		1-leg	2-leg	tonnes	kN		D	А	В	kg
X-002-13	BD-13	7,8	6	2.8	69	2.5	13	110	60	0.3
X-002-16	BD-16	10	7,8	4.0	98	2.5	16	110	60	0.5
X-002-19	BD-19	13	10	6.7	164	5.0	19	135	75	0.9
X-002-22	BD-22	13	10	8.5	208	6.0	22	160	90	1.5
X-002-28	BD-28	16	13	11.5	282	8.0	28	180	100	2.7
X-002-32	BD-32	20	16	17.0	417	10.0	32	200	110	3.9
X-002-36	BD-36	22	20	25.1	615	16.0	36	260	140	6.3
X-002-45	BD-45	26	22	38.3	938	25.0	45	300	180	11.8
X-002-50	BD-50	32	26	45.0	1103	32.0	50	300	200	15.2







- Quenched and Tempered Alloy Steel.
- At least 25% greater WLL than traditional G80 products.
- Manufactured in accordance with ASTM A952/A952M, ASME B30.9, ASME B30.26,EN 1677-4 and OSHA 1910.184.
- Proof Load tested at 2.5 times the WLL with certification for each batch manufactured.
- Design Factor 4:1.
- Fatigue rated to 20,000 cycles at 1.5 times the WLL.
- Tempering temperature at a minimum of 400°C.
- Welded Master Link designed for 1-2 legs Chain, Wire Rope and Webbing Slings.
- Each link is marked with batch number that links to the test certificate with full tracebility to raw materials.


#### X-002W Welded Master Link

Item No.	Code No.	Fe Grad Chain		WLL β 0-45°	Proof Load	Used to single hook according to DIN 15401 No.	Dime	ensions	(mm)	N.W.
		1-leg	2-leg	tonnes	kN	-	D	А	В	kg
X-002W-13	CD-13	7,8	6	2.8	69	4	13	120	70	0.4
X-002W-16	CD-16	10	7,8	4.0	98	5	16	140	80	0.7
X-002W-19	CD-19	13	10	6.7	164	6	19	160	95	1.1
X-002W-22	CD-22	13	10	8.5	208	10	22	170	105	1.6
X-002W-28	CD-28	16	13	11.5	282	10	28	190	110	2.9
X-002W-32	CD-32	20	16	17.0	417	12	32	230	130	4.5
X-002W-36	CD-36	22	20	25.1	615	20	36	275	150	6.7










- Quenched and Tempered Alloy Steel.
- At least 25% greater WLL than traditional G80 products.
- Manufactured in accordance with ASTM A952/A952M, ASME B30.9, ASME B30.26, EN 1677-4 and OSHA 1910.184.
- Proof Load tested at 2.5 times the WLL with certification for each batch manufactured.
- Design Factor 4:1.
- Fatigue rated to 20,000 cycles at 1.5 times the WLL.
- Tempering temperature at a minimum of 400°C.
- Welded Master Link designed for 3-4 legs Chain, Wire Rope and Webbing Slings.
- Each link is marked with batch number that links to the test certificate with full tracebility to raw materials.

#### X-006 Welded Master Link Assembly

Item No.	Assembled with	For Grade 100 Chain (mm)	WLL β 0-45°	Proof Load	Used to single hook according to DIN 15401 No.		Din	nensio	ons (r	nm)		N.W.
		3 and 4-leg	tonnes	kN		D	А	В	d	а	b	kg
X-006-19	BD-19 +2 DD-13	6	4.2	103	5	19	135	75	13	54	25	1.3
X-006-22	BD-22 +2 DD-16	7,8	8.2	201	6	22	160	90	16	70	34	2.2
X-006-28	BD-28 +2 DD-19	10	10.7	262	8	28	180	100	19	85	40	3.9
X-006-32	BD-32 +2 DD-22	13	15.7	385	10	32	200	110	22	115	50	6.1
X-006-36	BD-36 +2 DD-28	16	22.2	544	16	36	260	140	28	140	65	10.6
X-006-50	BD-50 +2 DD-32	20	34.1	835	32	50	300	200	32	150	70	21.2
X-006-501	BD-50 +2 DD-36	22	40.0	980	32	50	300	200	36	170	75	23.8







- Quenched and Tempered Alloy Steel.
- At least 25% greater WLL than traditional G80 products.
- Manufactured in accordance with ASTM A952/A952M, ASME B30.9, ASME B30.26, EN 1677-4 and OSHA 1910.184.
- Proof Load tested at 2.5 times the WLL with certification for each batch manufactured.
- Design Factor 4:1.
- Fatigue rated to 20,000 cycles at 1.5 times the WLL.
- Tempering temperature at a minimum of 400°C.
- Welded Master Link designed for 3-4 legs Chain, Wire Rope and Webbing Slings.
- Each link is marked with batch number that links to the test certificate with full tracebility to raw materials.

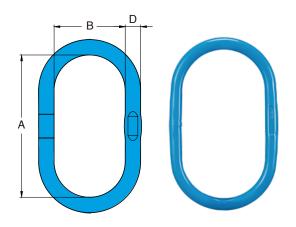
#### X-006L Welded Master Link Assembly

Item No.	Assembled with	For Grade 100 Chain (mm)	WLL β 0-45°	Proof Load	Used to single hook according to DIN 15401 No.		Din	nensio	ons (r	nm)		N.W.
		3 and 4-leg	tonnes	kN		D	Α	В	d	а	b	kg
X-006L-19	BD-19 +2 BD-13	6	4.2	103	5	19	135	75	13	110	60	1.6
X-006L-22	BD-22 +2 BD-16	7,8	8.2	201	6	22	160	90	16	110	60	2.5
X-006L-32	BD-32 +2 BD-22	10	10.7	262	10	32	200	110	22	160	90	6.9
X-006L-36	BD-36 +2 BD-28	13	15.7	385	16	36	260	140	28	180	100	11.8
X-006L-45	BD-45 +2 BD-32	16	22.2	544	25	45	300	180	32	200	110	19.7









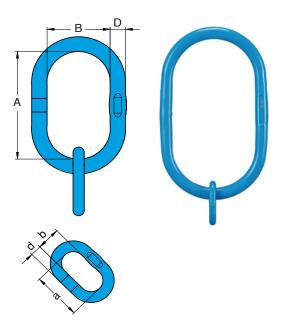
- Quenched and Tempered Alloy Steel.
- At least 25% greater WLL than traditional G80 products.
- Manufactured in accordance with ASTM A952/A952M, ASME B30.9, ASME B30.26, EN 1677-4 and OSHA 1910.184.
- Proof Load tested at 2.5 times the WLL with certification for each batch manufactured.
- Design Factor 4:1.
- Fatigue rated to 20,000 cycles at 1.5 times the WLL.
- Tempering temperature at a minimum of 400°C.
- Welded Master Link designed for 1 leg Chain, Wire Rope and Webbing Slings.
- Each link is marked with batch number that links to the test certificate with full tracebility to raw materials.

#### X-0080 Welded Master Link

Item No.	Code No.	For Grade 100 Chain (mm)	WLL β 0-45°	Proof Load	Used to single hook according to DIN 15401 No.	Dime	ensions	(mm)	N.W.
		1-leg	tonnes	kN		D	А	В	kg
X-0080-28	ED-28	13	6.7	164	25	28	340	180	4.7
X-0080-32	ED-32	16	10.0	245	25	32	340	180	6.2
X-0080-40	ED-40	20,22	19.0	466	25	40	340	180	10.0







- Quenched and Tempered Alloy Steel.
- At least 25% greater WLL than traditional G80 products.
- Manufactured in accordance with ASTM A952/A952M, ASME B30.9, ASME B30.26, EN 1677-4 and OSHA 1910.184.
- Proof Load tested at 2.5 times the WLL with certification for each batch manufactured.
- Design Factor 4:1.
- Fatigue rated to 20,000 cycles at 1.5 times the WLL.
- Tempering temperature at a minimum of 400°C.
- Welded Master Link designed for 1 leg Chain, Wire Rope and Webbing Slings.
- Each link is marked with batch number that links to the test certificate with full tracebility to raw materials.

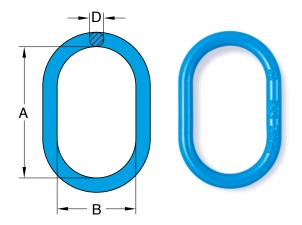
#### X-0081 Welded Master Link Assembly

Item No.	Assembled with	For Grade 100 Chain (mm)	WLL β 0-45°		Used to single hook according to DIN 15401 No.		Dim	ensio	ons (r	nm)		N.W.
		1-leg	tonnes	kN		D	Α	В	d	а	b	kg
X-0081-22	ED-22 +1 DD-13	6,7,8	2.5	61	25	22	340	180	13	54	25	3.2
X-0081-28	ED-28 +1 DD-16	10	4.0	98	25	28	340	180	16	70	34	5.4









- Quenched and Tempered Alloy Steel.
- At least 25% greater WLL than traditional G80 products.
- Manufactured in accordance with ASTM A952/A952M, ASME B30.9, ASME B30.26, EN 1677-4 and OSHA 1910.184.
- Proof Load tested at 2.5 times the WLL with certification for each batch manufactured.
- Design Factor 4:1.
- Fatigue rated to 20,000 cycles at 1.5 times the WLL.
- Tempering temperature at a minimum of 400°C.
- Designed for 1-2 legs Chain, Wire Rope and Webbing Slings.
- Each link is marked with batch number that links to the test certificate with full tracebility to raw materials.



#### G-100 Forged Oblong Master Link

Item No.	Grad	or e 100 (mm)	WLL β 0-45°	Proof Load	Used to single hook according to DIN 15401 No.	Dim	ensions (n	nm)	N.W.
	1-leg	2-leg	tonnes	kN		D	А	В	kg
X-003-06	6	-	1.4	34	2.5	11	100	60	0.2
X-003-0806	7,8	6	2.9	71	4.0	14	120	70	0.5
X-003-1008	10	7, 8	5.3	130	5.0	17	140	80	0.7
X-003-13	13	-	6.7	164	6.0	19	150	90	1.1
X-003-1310	13	10	8.4	206	6.0	22	160	95	1.5
X-003-16	16	-	10.0	245	10.0	25	190	110	2.3
X-003-1613	16	13	14.1	345	8.0	28	180	105	2.7
X-003-19	19,20	-	16.0	392	10.0	30	200	120	3.5
X-003-2216	22	16	21.0	515	16.0	34	240	140	5.3
X-003-26	26	-	26.5	649	16.0	38	250	150	7.4
X-003-2619	26	19, 20	33.6	823	16.0	40	250	150	8.3
X-003-3222	32	22	39.9	978	25.0	45	300	180	12.3





- Quenched and Tempered Alloy Steel.
  - At least 25% greater WLL than traditional G80 products.
  - Manufactured in accordance with ASTM A952/A952M, ASME B30.9, ASME B30.26 ,EN 1677-4,and OSHA 1910.184.
  - Proof Load tested at 2.5 times the WLL with certification for each batch manufactured.
  - Design Factor 4:1.
  - Fatigue rated to 20,000 cycles at 1.5 times the WLL.
  - Tempering temperature at a minimum of 400°C.
  - Welded Master Link designed for 1-2 legs Chain, Wire Rope and Webbing Slings.
  - Each link is marked with batch number that links to the test certificate with full tracebility to raw materials.

#### X-004 Welded Master Link

D

В

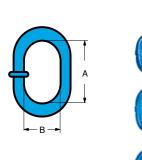
Sub-links SPEC for X-0081 Items in grey area are not for sale individually.

Item No.	Code No.	Grad	or e 100 ı (mm)	WLL β 0-45°	Proof Load	Dim	ensions (	mm)	N.W.
		1-leg	2-leg	tonnes	kN	D	А	В	kg
X-004-13	DD-13	10	6	4.0	98	13	54	25	0.2
X-004-16	DD-16	13	7,8	6.7	164	16	70	34	0.4
X-004-19	DD-19	16	10	10.0	245	19	85	40	0.6
X-004-22	DD-22	20	13	14.0	343	22	115	50	1.1
X-004-28	DD-28	22	16	19.0	466	28	140	65	2.1
X-004-32	DD-32	26	20	26.5	649	32	150	70	3.0
X-004-36	DD-36	-	22	31.0	760	36	170	75	4.3
X-004-40	DD-40	32	-	40.4	990	40	170	80	5.5
X-004-45	DD-45	-	26	42.4	1039	45	170	80	7.1
X-004-50	DD-50	-	32	64.0	1568	50	200	100	10.3









- Quenched and Tempered Alloy Steel.
- At least 25% greater WLL than traditional G80 chain
- Manufactured in accordance with EN 818-2
- Proof Load tested at 2.5 times the WLL
- Design Factor 4:1
- Temperature application range -20° up to 200°C
- Marked with grade (10) and batch number that links to the test certificate with full traceability to raw material.
- Blue painted surface finish.

#### Grade 100 Lifting Chain

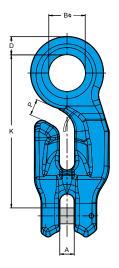
		Working			Length	
Item No.	Chain Dia	Load Limit	Dimensi	ions (mm)	Per Carton	N.W.
			А	В		kg
	mm	tonnes*	mm	mm	meters	Per m
X-009-06	6	1.4	18	8.5	1,200	0.6
X-009-08	8	2.5	24	10.4	800	1.1
X-009-10	10	4.0	30	13.0	500	2.2
X-009-13	13	6.7	39	16.9	300	3.7
X-009-16	16	10.0	48	20.8	200	6.0

★ Design factor 4:1 proof tested and certified. Tested Acc. to EN 818



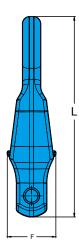


#### Grab Chain Sling





- Quenched and Tempered Alloy Steel.
- At least 25% greater WLL than traditional G80 products.
- Manufactured in accordance with DIN EN 1677-1 and DIN 5692.
- Proof Load tested at 2.5 times the WLL with certification for each batch manufactured.
- Design Factor 4:1
- Fatigue rated to 20,000 cycles at 1.5 times the WLL.
- Tempering temperature at a minimum of 400°C.
- Each hook is marked with batch number that links to the test certificate with full traceability to raw materials.



## G-100 Eye Grab Hook

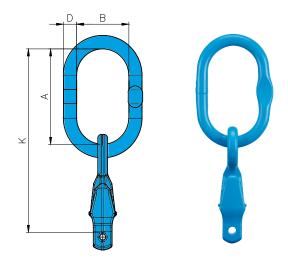
Item No.	WLL	For Grade 100 Chain			Din	nensions (r	nm)			N.W.
	tonnes	mm	А	В	D	F	К	L	Р	kg
X-079-06	1.4	5, 6	8	18	9	24	76	99	12	0.24
X-079-07	2.5	7, 8	10	24	13	32	102	134	12	0.54
X-079-10	4	10	12	31	14	40	125	163	15	1.03
X-079-13	6.7	13	16	37	18	51	158	208	20	2.18
X-079-16	10	16	19	48	24	64	202	264	21	4.39







#### **Grab Chain Sling**



- Quenched and Tempered Alloy Steel.
- At least 25% greater WLL than traditional G80 products.
- Manufactured in accordance with EN 1677 and ASTM A952/ A 952M.
- Proof Load tested at 2.5 times the WLL with certification for each batch manufactured.
- Design Factor 4:1.
- Fatigue rated to 20,000 cycles at 1.5 times the WLL.
- Tempering temperature at a minimum of 400°C.
- Each link is marked with batch number that links to the test certificate with full traceability to raw materials.
- Fully integrated shortening clutch and master link.
- No reduction in WLL when shortening chain.
- Speedy assembly.
- Light weight system.
- Cost effective compared to slings which use multiple components.



#### G100 Single Leg Assembly

Item No.	WLL	For Grade 100 Chain	Can be used on single hook Acc. To DIN15401 No.		Dimensio	ons (mm)		N.W.
	tonnes	mm		D	А	В	K	kg
X-A04-06	1.4	6	4	13	120	70	196	0.7
X-A04-08	2.5	7,8	5	16	140	80	242	1.2
X-A04-10	4.0	10	6	19	160	95	285	2.1
X-A04-13	6.7	13	10	22	170	105	328	3.9
X-A04-16	10.0	16	10	28	190	110	392	7.0







# 

- Quenched and Tempered Alloy Steel.
- At least 25% greater WLL than traditional G80 products.
- Manufactured in accordance with EN 1677 and ASTM A952/ A 952M.
- Proof Load tested at 2.5 times the WLL with certification for each batch manufactured.
- Design Factor 4:1.
- Fatigue rated to 20,000 cycles at 1.5 times the WLL.
- Tempering temperature at a minimum of 400°C.
- Each link is marked with batch number that links to the test certificate with full traceability to raw materials.
- Fully integrated shortening clutch and master link.
- No reduction in WLL when shortening chain.
- Speedy assembly.
- Light weight system.
- Cost effective compared to slings which use multiple components.



#### G100 2 Leg Assembly

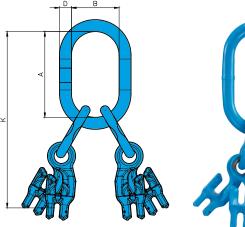
Item No.	WLL	For Grade 100 Chain	Can be used on single hook Acc. To DIN15401 No.		Dimensio	ons (mm)		N.W.
	tonnes	mm		D	А	В	K	kg
X-A05-06	2.0	6	4	13	120	70	196	0.9
X-A05-08	3.5	7,8	6	19	160	95	262	2.2
X-A05-10	5.6	10	10	22	170	105	295	3.8
X-A05-13	9.4	13	10	28	190	110	348	7.0
X-A05-16	14.0	16	12	32	230	130	432	13.6







#### Grab Chain Sling





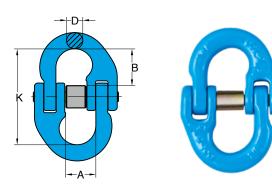
- Quenched and Tempered Alloy Steel.
- At least 25% greater WLL than traditional G80 products.
- Manufactured in accordance with EN 1677 and ASTM A952/ A 952M.
- Proof Load tested at 2.5 times the WLL with certification for each batch manufactured.
- Design Factor 4:1.
- Fatigue rated to 20,000 cycles at 1.5 times the WLL.
- Tempering temperature at a minimum of 400°C.
- Each link is marked with batch number that links to the test certificate with full traceability to raw materials.
- Fully integrated shortening clutch and master link.
- No reduction in WLL when shortening chain.
- Speedy assembly.
- Light weight system.
- Cost effective compared to slings which use multiple components

#### G100 4 Leg Assembly

Item No.	WLL	For Grade 100 Chain	Can be used on single hook Acc. To DIN15401 No.		Dimensio	ons (mm)		N.W.
	tonnes	mm		D	А	В	К	kg
X-A06-06	2.9	6	6	19	160	95	290	2.4
X-A06-08	5.3	7,8	10	22	170	105	342	4.6
X-A06-10	8.4	10	10	28	190	110	400	8.1
X-A06-13	14.1	13	12	32	230	130	503	15.8
X-A06-16	21.0	16	20	36	275	150	617	28.9







- Quenched and Tempered Alloy Steel.
- At least 25% greater WLL than traditional G80 products.
- Manufactured in accordance with EN 1677- 1 and ASTM A952/ A952M.
- Certified by DGUV GS-OA-15-05
- Proof Load tested at 2.5 times the WLL with certification for each batch manufactured.
- Design Factor 4:1.
- Fatigue rated to 20,000 cycles at 1.5 times the WLL.
- Suitable for use with both Grade 80 and Grade 100 chain.



Repair kit available for maintenance.

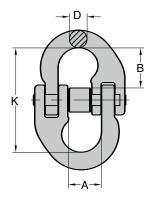
## G-100 Connecting Link

Item No.	For Grade 100 Chain	WLL		Di	mensions (m	ım)	N.W.
	mm	tonnes*	A	В	D	К	kg
X-015-06	6	1.4	15	17	7	45	0.08
X-015-07	7, 8	2.5	18	23	9	59	0.20
X-015-10	10	4.0	25	27	11	69	0.30
X-015-13	13	6.7	30	37	16	92	0.70
X-015-16	16	10.0	36	39	19	101	1.20
X-015-20	20	16.0	42	46	23	122	2.10
X-015-22	22	19.0	49	59	24	152	3.50
X-015-26	26	26.5	55	62	30	162	4.80
X-015-32	32	40.0	69	79	36	203	9.00











- Quenched and Tempered Alloy Steel.
- At least 25% greater WLL than traditional G80 products.
- Manufactured in accordance with EN 1677- 1 and ASTM A952/ A952M.
- Proof Load tested at 2.5 times the WLL with certification for each batch manufactured.
- Design Factor 4:1.
- Fatigue rated to 20,000 cycles at 1.5 times the WLL.
- Suitable for use with both Grade 80 and Grade 100 chain.
- Dacromet surface finish for enhanced corrossion resistance.



Special pin and sleeve designed for maintenance purpose.

## **G-100 Connecting Link**

Dacromet® surface finish\*\*

Item No.	For Grade 100 Chain	WLL		Di	mensions (m	ım)	N.W.
	mm	tonnes*	A	B	D	К	kg
X-M015-06	6	1.4	15	18	7	45	0.1
X-M015-07	7, 8	2.5	18	25	9	59	0.2
X-M015-10	10	4.0	25	28	11	69	0.3
X-M015-13	13	6.7	30	38	16	92	0.7
X-M015-16	16	10.0	36	41	19	101	1.2
X-M015-20	20	16.0	42	49	23	122	2.1
X-M015-22	22	19.0	49	63	24	152	3.5
X-M015-26	26	26.5	55	66	30	162	4.8
X-M015-32	32	40.0	69	87	36	203	9.0

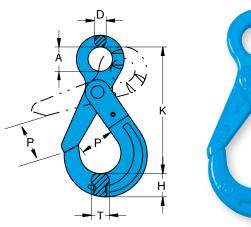














- Quenched and Tempered Alloy Steel.
- At least 25% greater WLL than traditional G80 products.
- Manufactured in accordance with EN 1677- 3 and ASME B30.26, ASME B30.10.
- Certified by DGUV GS-OA-15-05.
- Proof Load tested at 2.5 times the WLL with certification for each batch manufactured.
- Design Factor 4:1.
- Fatigue rated to 20,000 cycles at 1.5 times the WLL.
- Tempering temperature minimum 400°C
- Magnaflux crack detection is performed 100% on each batch.





8-P025 For most sizes

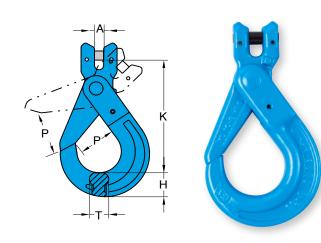
8-P025T For 26mm

## G-100 Eye Self Locking Hook

Item No.	For Grade 100 Chain	WLL			Dimensi	ons (mm)			N.W.
	mm	tonnes*	A	D	Н	К	Р	Т	kg
X-025-06	6	1.4	21	10	19	110	28	15	0.5
X-025-07	7,8	2.5	25	11	24	136	34	20	0.8
X-025-10	10	4.0	32	13	30	167	44	26	1.5
X-025-13	13	6.7	40	16	39	207	51	30	3.0
X-025-16	16	10.0	50	21	49	252	60	36	5.8
X-025-20	20	16.0	60	23	65	293	70	53	10.0
X-025-22	22	19.0	70	24	63	319	80	49	12.5
X-025-26	26	26.5	80	25	69	343	99	56	15.0







- Quenched and Tempered Alloy Steel.
- At least 25% greater WLL than traditional G80 products.
- Manufactured in accordance with EN 1677- 3 and ASME B30.26, ASME B30.10, PAS1061.
- Certified by DGUV GS-OA-15-05
- Proof Load tested at 2.5 times the WLL with certification for each batch manufactured.
- Design Factor 4:1.
- Fatigue rated to 20,000 cycles at 1.5 times the WLL.
- Tempering temperature minimum 400°C
- Magnaflux crack detection is performed 100% on each batch.





X-P026 For load pin replacement

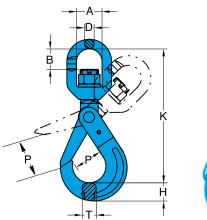
For trigger replacement

#### G-100 Clevis Self Locking Hook

Item No.	For Grade 100 Chain	Grade 100 Chain WLL Dimensions (mm)							
	mm	tonnes*	A	Н	К	Р	Т	kg	
X-026-06	6	1.4	7	19	94	28	15	0.4	
X-026-07	7,8	2.5	9	24	119	34	20	0.9	
X-026-10	10	4.0	11	30	142	44	26	1.4	
X-026-13	13	6.7	15	39	178	52	30	3.0	
X-026-16	16	10.0	18	49	213	60	36	5.0	
X-026-20	20	16.0	25	65	251	70	53	11.0	
X-026-22	22	19.0	24	63	273	80	49	13.5	









- Quenched and Tempered Alloy Steel.
- At least 25% greater WLL than traditional G80 products.

YCK

- Manufactured in accordance with EN 1677- 3 and ASME B30.26, ASME B30.10, PAS1061.
- Certified by DGUV GS-OA-15-05.
- Proof Load tested at 2.5 times the WLL with certification for each batch manufactured.
- Design Factor 4:1.
- Fatigue rated to 20,000 cycles at 1.5 times the WLL.
- Tempering temperature minimum 400°C
- Magnaflux crack detection is performed 100% on each batch.



For trigger

## G-100 Swivel Self Locking Hook

With Brass Bushing

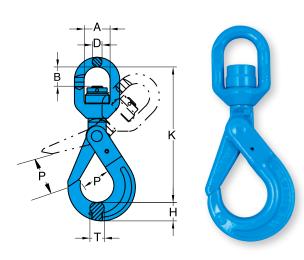
Item No.	For Grade 100 Chain	WLL			Dime	ensions	(mm)			N.W.
	mm	tonnes*	Α	В	D	Н	K	Р	Т	kg
X-027-06	6	1.4	32	25	12	19	149	28	15	0.7
X-027-07	7,8	2.5	36	30	13	24	186	34	20	1.2
X-027-10	10	4.0	41	38	16	30	218	44	26	2.0
X-027-13	13	6.7	46	48	21	39	276	51	30	4.1
X-027-16	16	10.0	61	56	23	49	329	60	36	7.2
X-027-20	20	16.0	74	86	25	65	403	70	53	13.0
X-027-22	22	19.0	97	98	33	63	454	80	49	20.0
X-027-26	26	26.5	123	120	51	69	535	99	56	33.0

★ Design factor 4:1 proof tested and certified.

▲ WARNING INFORMATION : This hook is a positioning device and is not intended to rotate under load. For swivel hooks designed to rotate under load, see X-027N.







- Quenched and Tempered Alloy Steel.
- At least 25% greater WLL than traditional G80 products.
- Manufactured in accordance with EN 1677- 3 and ASME B30.26, ASME B30.10, PAS1061.
- Certified by DGUV GS-OA-15-05
- Proof Load tested at 2.5 times the WLL with certification for each batch manufactured.
- Design Factor 4:1.
- Fatigue rated to 20,000 cycles at 1.5 times the WLL.
- Tempering temperature minimum 400°C
- Magnaflux crack detection is performed 100% on each batch.
- Built with ball bearing and enables full swivel feature under load.



8-P025T For trigger

#### G-100 Swivel Self Locking Hook

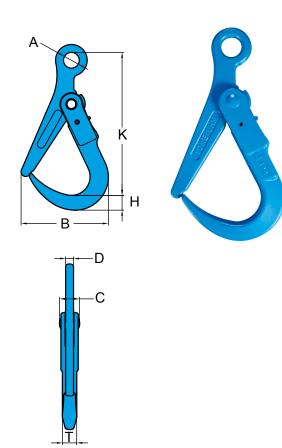
with Ball Bearing, which performs full swivel under load.

Item No.	For Grade 100 Chain	WLL	Dimensions (mm)							
	mm	tonnes*	A	В	D	Н	К	Р	Т	kg
X-027N-06	6	1.4	32	23	12	19	149	28	15	0.7
X-027N-07	7,8	2.5	36	29	13	24	186	34	20	1.2
X-027N-10	10	4.0	41	35	16	30	218	44	26	2.0
X-027N-13	13	6.7	46	44	21	39	276	51	30	4.1
X-027N-16	16	10.0	61	50	23	49	329	60	36	7.2
X-027N-20	20	16.0	74	82	25	65	403	70	53	13.0
X-027N-22	22	19.0	97	96	33	63	454	80	49	20.0
X-027N-26	26	26.5	123	116	51	69	535	99	56	33.0









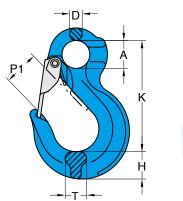
- Quenched and Tempered Alloy Steel.
- Proof Load tested at 2.5 times the WLL with certification for each batch manufactured.
- Design Factor 5:1.
- Fatigue rated to 20,000 cycles at 1.5 times the WLL.
- Tempering temperature minimum 400°C
- Magnaflux crack detection is performed 100% on each batch.

## G-100 Super Lock Hook

Item No.	WLL		Dimensions (mm)									
	tonnes*	Α	В	С	D	Н	K	Р	Т	kg		
X-019-02	2.0	32	177	41	16	30	290	108	29	3.5		
X-019-03	3.0	32	177	41	16	30	290	108	29	3.5		









- Quenched and Tempered Alloy Steel.
- At least 25% greater WLL than traditional G80 products.
- Manufactured in accordance with EN 1677- 2 and ASME B30.26, ASME B30.10, PAS1061.
- Certified by DGUV GS-OA-15-05
- Proof Load tested at 2.5 times the WLL with certification for each batch manufactured.
- Design Factor 4:1.
- Fatigue rated to 20,000 cycles at 1.5 times the WLL.
- Tempering temperature minimum 400°C
- Magnaflux crack detection is performed 100% on each batch.



0-FU44 Repair kit available

# G-100 Eye Sling Hook

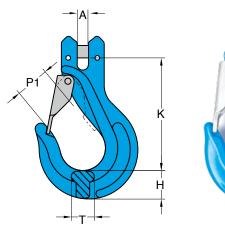
with Latch

Item No.	For Grade 100 Chain	WLL	WLL Dimensions (mm)							
	mm	tonnes*	A	D	Н	K	P1	Т	kg	
X-044/S-06	6	1.4	20	10	19	80	23	17	0.3	
X-044/S-07	7,8	2.5	25	12	22	98	28	20	0.5	
X-044/S-10	10	4.0	33	15	30	122	36	23	1.0	
X-044/S-13	13	6.7	40	18	38	152	40	28	1.8	
X-044/S-16	16	10.0	51	22	44	185	44	36	3.4	
X-044/S-20	20	16.0	61	27	64	230	54	48	7.3	
X-044/S-22	22	19.0	51	31	61	245	76	52	9.3	
X-044/S-26	26	26.5	65	34	77	285	77	61	13.5	
X-044/S-32	32	40.0	91	41	79	358	114	65	22.0	











- Quenched and Tempered Alloy Steel.
- At least 25% greater WLL than traditional G80 products.
- Manufactured in accordance with EN 1677- 2 and ASME B30.26, ASME B30.10, PAS1061.
- Certified by DGUV GS-OA-15-05
- Proof Load tested at 2.5 times the WLL with certification for each batch manufactured.
- Design Factor 4:1.
- Fatigue rated to 20,000 cycles at 1.5 times the WLL.
- Tempering temperature minimum 400°C
- Magnaflux crack detection is performed 100% on each batch.



X-P026 For load pin replacement



8-P044 For latch replacement

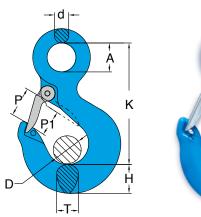
# G-100 Clevis Sling Hook

with Latch

Item No.	For Grade 100 Chain	WLL	L Dimensions (mm)							
	mm	tonnes*	A	Н	К	P1	Т	kg		
X-043/S-06	6	1.4	7	18	79	23	15	0.3		
X-043/S-07	7,8	2.5	9	22	98	27	18	0.6		
X-043/S-10	10	4.0	12	30	122	34	24	1.1		
X-043/S-13	13	6.7	15	37	147	44	30	2.3		
X-043/S-16	16	10.0	17	41	166	48	39	3.8		
X-043/S-20	20	16.0	24	64	207	57	48	8.7		
X-043/S-22	22	19.0	25	61	217	73	52	9.5		









- Quenched and Tempered Alloy Steel.
- At least 25% greater WLL than traditional G80 products.
- Manufactured in accordance with EN 1677- 2 and ASME B30.26.
- Proof Load tested at 2.5 times the WLL with certification for each batch manufactured.
- Design Factor 4:1.
- Fatigue rated to 20,000 cycles at 1.5 times the WLL.
- Tempering temperature minimum 400°C
- Magnaflux crack detection is performed 100% on each batch.



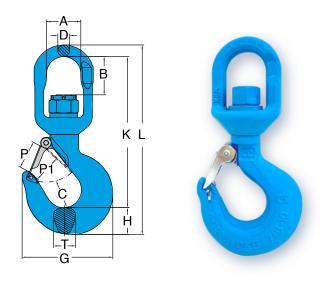
## X-173 G-100 Eye Hook

Item No.	Hook Feature Code	For Grade 100 Chain	WLL	Dimensions (mm)							N.W.	
		mm	tonnes*	A	D	d	Н	K	Р	P1	Т	kg
X-173-05	AA	5.0	1.0	23	22	10	22	83	26	22	16	0.3
X-173-06	BB	6.0	1.4	23	19	11	22	95	23	19	17	0.4
X-173-07	CC	7, 8	2.5	29	20	13	27	106	24	20	22	0.7
X-173-10	DD	10.0	4.0	32	25	15	29	122	28	25	24	0.9
X-173-13	EE	13.0	6.7	41	31	18	37	149	36	31	31	2.0
X-173-16	FF	16.0	10.0	51	38	24	48	192	42	39	37	4.0
X-173-20	GG	20.0	16.0	63	57	28	56	233	61	57	47	7.0
X-173-22	HH	22.0	19.0	73	62	32	64	260	68	62	52	9.4
X-173-26	JJ	26.5	26.5	91	81	40	74	318	92	81	68	18.7
X-173-32	KK	32.0	40.0	91	83	45	92	347	89	83	76	31.3









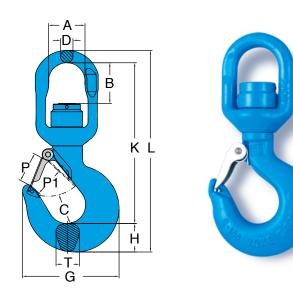
- Quenched and Tempered Alloy Steel.
- At least 25% greater WLL than traditional G80 products.
- Manufactured in accordance with EN 1677- 2 and ASME B30.26.
- Proof Load tested at 2.5 times the WLL with certification for each batch manufactured.
- Design Factor 4:1.
- Fatigue rated to 20,000 cycles at 1.5 times the WLL.
- Tempering temperature minimum 400°C
- Magnaflux crack detection is performed 100% on each batch.

### X-175 G-100 Swivel Hook

ltem No.	Hook Feature Code	For Grade 100 Chain	WLL					Dime	nsior	ns (mm	1)				N.W.
		mm	tonnes*	A	В	С	D	G	Н	K	L	Р	P1	Т	kg
X-175-05	AA	5	1.0	32	23	25	12	73	19	125	156	24	22	17	0.6
X-175-06	BB	6	1.4	32	25	25	12	81	23	131	165	24	19	22	0.7
X-175-07	CC	7, 8	2.5	36	30	26	13	90	27	145	184	24	20	22	1.0
X-175-10	DD	10	4.0	41	38	29	16	102	29	172	217	28	25	24	1.5
X-175-13	EE	13	6.7	46	48	38	21	122	38	218	277	35	31	31	3.2
X-175-16	FF	16	10.0	61	56	49	23	160	48	261	332	43	39	35	5.6
X-175-20	GG	18-20	16.0	74	86	62	25	196	56	327	410	61	57	47	9.6
X-175-22	HH	22	19.0	97	98	65	33	221	64	372	471	72	62	56	15.9
X-175-26	JJ	26	26.5	123	116	71	51	277	76	469	599	86	81	68	33.4
X-175-32	KK	32	40.0	123	116	87	51	353	93	503	651	89	83	76	45.6







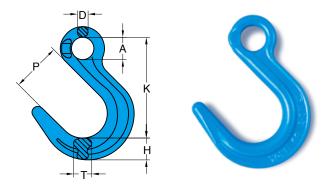
- Quenched and Tempered Alloy Steel.
- At least 25% greater WLL than traditional G80 products.
- Manufactured in accordance with EN 1677- 2 and ASME B30.26.
- Proof Load tested at 2.5 times the WLL with certification for each batch manufactured.
- Design Factor 4:1.
- Fatigue rated to 20,000 cycles at 1.5 times the WLL.
- Tempering temperature minimum 400°C
- Magnaflux crack detection is performed 100% on each batch.
- Built with ball bearing and enables full swivel feature under load.

### X-175N G-100 Swivel Bearing Hook

Item No.	Hook Feature Code	For Grade 100 Chain	WLL					Dime	nsior	ns (mm	1)				N.W.
		mm	tonnes*	A	В	С	D	G	Н	К	L	Р	P1	Т	kg
X-175N-05	AA	5	1.0	32	23	25	12	73	19	125	156	24	22	17	0.6
X-175N-06	BB	6	1.4	32	23	25	12	81	23	131	165	24	19	17	0.7
X-175N-07	CC	7, 8	2.5	36	29	26	13	90	27	145	184	24	20	22	1.0
X-175N-10	DD	10	4.0	41	35	29	16	102	29	172	217	28	25	24	1.6
X-175N-13	EE	13	6.7	46	44	38	21	122	38	218	277	35	31	31	3.3
X-175N-16	FF	16	10.0	61	50	49	23	160	48	261	332	43	39	35	5.6
X-175N-20	GG	18-20	16.0	74	82	62	25	196	56	327	410	61	57	47	9.5
X-175N-22	HH	22	19.0	97	96	65	33	221	64	372	471	72	62	56	16.0
X-175N-26	JJ	26	26.5	123	116	71	51	277	76	469	599	86	81	68	33.5
X-175N-32	KK	32	40.0	123	116	87	51	353	93	503	651	89	83	76	45.0







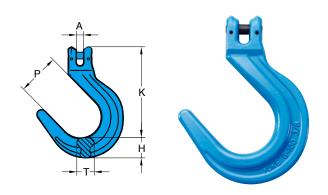
- Quenched and Tempered Alloy Steel.
- At least 25% greater WLL than traditional G80 products.
- Manufactured in accordance with DIN PAS 1061 and ASTM A952/A 952M,EN 1677- 1.
- Certified by DGUV GS-OA-15-05
- Proof Load tested at 2.5 times the WLL with certification for each batch manufactured.
- Design Factor 4:1.
- Fatigue rated to 20,000 cycles at 1.5 times the WLL.
- Tempering temperature minimum 400°C
- Designed for the assembly of chain slings where wide throat openings are necessary.
- Before using the hook, check whether hooks without safety latches are allowed to be used for the particular application.

#### G-100 Eye Foundry Hook

Chain	WLL			Dimensi	ons (mm)			N.W.
mm	tonnes*	Α	D	Н	К	Р	Т	kg
7,8	2.5	24	12	30	123	62	19	0.8
10	4.0	32	15	35	149	74	29	1.6
13	6.7	40	19	39	180	88	32	2.6
16	10.0	50	25	46	215	101	41	4.5
20	16.0	60	26	59	248	113	58	9.3
	mm 7,8 10 13 16	Chain   WLL     mm   tonnes*     7,8   2.5     10   4.0     13   6.7     16   10.0	Chain   WLL     mm   tonnes*   A     7,8   2.5   24     10   4.0   32     13   6.7   40     16   10.0   50	Chain   WLL     mm   tonnes*   A   D     7,8   2.5   24   12     10   4.0   32   15     13   6.7   40   19     16   10.0   50   25	Chain   WLL   Dimensi     mm   tonnes*   A   D   H     7,8   2.5   24   12   30     10   4.0   32   15   35     13   6.7   40   19   39     16   10.0   50   25   46	Chain   WLL   Dimensions (mm)     mm   tonnes*   A   D   H   K     7,8   2.5   24   12   30   123     10   4.0   32   15   35   149     13   6.7   40   19   39   180     16   10.0   50   25   46   215	Chain   WLL   Dimensions (mm)     mm   tonnes*   A   D   H   K   P     7,8   2.5   24   12   30   123   62     10   4.0   32   15   35   149   74     13   6.7   40   19   39   180   88     16   10.0   50   25   46   215   101	Chain   WLL   Dimensions (mm)     mm   tonnes*   A   D   H   K   P   T     7,8   2.5   24   12   30   123   62   19     10   4.0   32   15   35   149   74   29     13   6.7   40   19   39   180   88   32     16   10.0   50   25   46   215   101   41







- Quenched and Tempered Alloy Steel.
- At least 25% greater WLL than traditional G80 products.
- Manufactured in accordance with DIN PAS 1061 and ASTM A952/A 952M,EN 1677- 1.
- Certified by DGUV GS-OA-15-05
- Design Factor 4:1.
- Fatigue rated to 20,000 cycles at 1.5 times the WLL.
- Tempering temperature minimum 400°C
- Designed for the assembly of chain slings where wide throat openings are necessary.
- Before using the hook, check whether hooks without safety latches are allowed to be used for the particular application.



X-P026 For load pin replacement

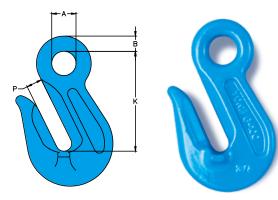
#### G-100 Clevis Foundry Hook

Item No.	For Grade 100 Chain	WLL		Diı	mensions (n	nm)		N.W.
	mm	tonnes*	А	Н	К	Р	Т	kg
X-046-07	7,8	2.5	10	30	133	62	20	0.95
X-046-10	10	4.0	12	35	162	74	29	1.80
X-046-13	13	6.7	15	39	180	88	32	3.60
X-046-16	16	10.0	18	46	216	101	41	6.40
X-046-20	20	16.0	24	59	279	116	57	11.20

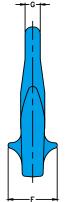








- Quenched and Tempered Alloy Steel.
- At least 25% greater WLL than traditional G80 products.
- Manufactured in accordance with DIN 5692, EN 1677-1 and ASTM A952/A 952M.
- Certified by DGUV GS-MO-15-05.
- Proof Load tested at 2.5 times the WLL with certification for each batch manufactured.
- Design Factor 4:1.
- Fatigue rated to 20,000 cycles at 1.5 times the WLL.
- Tempering temperature minimum 400°C
- Not for use with Omega Link
- Enables full WLL while in use, thanks to supporting wings which prevent chain link deformation.



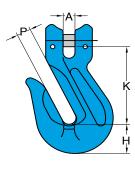
#### G-100 Eye Grab Hook

\_

Item No.	For Grade 100 Chain	WLL			Dimensio	ons (mm)			N.W.
	mm	tonnes*	Α	В	F	G	К	Р	kg
X-041-06	6	1.4	13	7	26	8	50	8	0.2
X-041-07	7,8	2.5	16	10	30	9	62	10	0.3
X-041-10	10	4.0	20	13	40	13	82	13	0.6
X-041-13	13	6.7	26	16	52	16	107	17	1.4
X-041-16	16	10.0	30	18	70	20	132	21	2.4
X-041-20	20	16.0	40	22	73	24	148	24	4.0
X-041-22	22	19.0	42	24	86	26	166	26	5.0
X-041-26	26	26.5	50	30	110	32	207	33	10.0
X-041-32	32	40.0	62	37	130	42	266	42	24.0

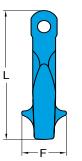








- Quenched and Tempered Alloy Steel.
- At least 25% greater WLL than traditional G80 products.
- Manufactured in accordance with DIN PAS 1061, EN 1677-1 and ASTM A952/A 952M.
- Certified by DGUV GS-OA-15-05.
- Proof Load tested at 2.5 times the WLL with certification for each batch manufactured.
- Design Factor 4:1.
- Fatigue rated to 20,000 cycles at 1.5 times the WLL.
- Tempering temperature minimum 400°C
- Not for use with Omega Link
- Enables full WLL while in use, thanks to supporting wings which prevent chain link deformation.





X-P026 For load pin replacement

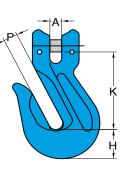
#### G-100 Clevis Grab Hook

Item No.	For Grade 100 Chain	WLL			Dimensi	ons (mm)			N.W.
	mm	tonnes*	A	F	Н	К	L	Р	kg
X-042-06	6	1.4	7	25	18	47	79	8	0.2
X-042-07	7,8	2.5	10	30	22	54	93	10	0.4
X-042-10	10	4.0	11	41	29	78	128	13	0.8
X-042-13	13	6.7	15	52	38	99	165	17	1.6
X-042-16	16	10.0	18	57	45	114	195	21	2.7
X-042-20	20	16.0	22	73	52	130	222	24	4.8
X-042-22	22	19.0	24	70	56	139	247	26	6.4









۰F



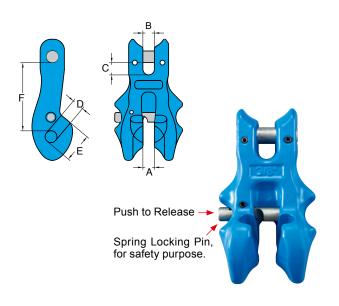
- Quenched and Tempered Alloy Steel.
- At least 25% greater WLL than traditional G80 products.
- Manufactured in accordance with DIN PAS 1061, EN 1677-1 and ASTM A952/A 952M.
- Certified by DGUV GS-OA-15-05.
- Proof Load tested at 2.5 times the WLL with certification for each batch manufactured.
- Design Factor 4:1.
- Fatigue rated to 20,000 cycles at 1.5 times the WLL.
- Tempering temperature minimum 400°C
- Not for use with Omega Link
- Enables full WLL while in use, thanks to supporting wings which prevent chain link deformation.
- For towing application only.



Item No.	For Grade 100 Chain	WLL			Dimensi	ons (mm)			N.W.
	mm	tonnes*	A	F	Н	К	L	Р	kg
X-0421-07	7,8	2.5	10	16	22	54	93	10	0.4
X-0421-10	10	4.0	12	21	29	77	128	13	0.8
X-0421-13	13	6.7	15	26	38	99	165	17	1.6
X-0421-16	16	10.0	18	33	45	114	195	21	2.7







- Quenched and Tempered Alloy Steel.
- At least 25% greater WLL than traditional G80 products.
- Manufactured in accordance with EN 1677- 1 and ASME B30.26.
- Proof Load tested at 2.5 times the WLL with certification for each batch manufactured.
- Design Factor 4:1.
- Fatigue rated to 20,000 cycles at 1.5 times the WLL.
- Tempering temperature minimum 400°C
- The use of Clevis Clutch still allows 100% of the chain sling capacity.
- With the locking system and spring locking pin design to enhance security and prevent the chains from disengaging.

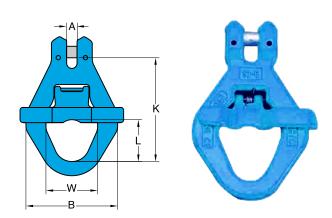
### G-100 Clevis Clutch - Locking Type

Item No.	For Grade 100 Chain	WLL			Dimensio	ons (mm)			N.W.
	mm	tonnes	А	В	С	D	Е	F	kg
X-061-07	7, 8	2.5	10	10	10	10	24	58	0.5
X-061-10	10	4.0	12	12	12	12	34	71	1.0
X-061-13	13	6.7	15	15	16	15	40	92	2.2
X-061-16	16	10.0	21	18	18	19	48	103	3.9









- Quenched and Tempered Alloy Steel.
- At least 25% greater WLL than traditional G80 products.
- Manufactured in accordance with EN 1677- 1 and ASME B30.26.
- Proof Load tested at 2.5 times the WLL with certification for each batch manufactured.
- Design Factor 4:1.
- Fatigue rated to 20,000 cycles at 1.5 times the WLL.
- Tempering temperature minimum 400°C
- The use of Clevis Clutch still allows 100% of the chain sling capacity.
- With the locking system and spring locking pin design to enhance security and prevent the chains from disengaging.

### G-100 Clevis Container Hook

	For Grade 100							
Item No.	Chain	WLL		Dii	mensions (m	m)		N.W.
	mm	tonnes	A	В	К	L	W	kg
X-069-10	10	4.0	12	125	138	57	65	1.6
X-069-13	13	6.7	15	125	146	57	65	1.8

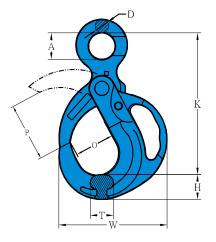














- Quenched and Tempered Alloy Steel.
- Manufactured in accordance with EN 1677-3.
- Manufactured in accordance with ASTM A952/A952M, DIN PAS 1061.
- Proof Load tested at 2.5 times the WLL with certification for each batch manufactured.
- Design Factor 4:1.
- Fatigue rated to 20,000 cycles at 1.5 times the WLL.
- Tempering temperature minimum 400°C
- Magnaflux crack detection is performed 100% on each batch.

#### » American Patent



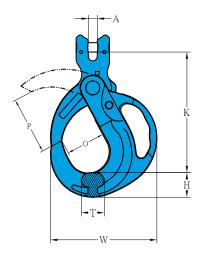
X-P950 For push lock replacement

### G-100 Eye Grip Safe Locking Hook

Item No.	For Grade 100 Chain	WLL				Dimensio	ons (mm	1)			N.W.
	mm	tonnes*	A	D	Н	K	0	P	Т	W	kg
X-950-10	10	4.0	33	13	31	176	49	71	27	137	1.9
X-950-13	13	6.7	40	16	39	226	64	80	34	174	4.0
X-950-16	16	10.0	50	21	47	277	78	114	39	212	6.3
X-950-20	20	16.0	62	23	55	329	92	127	54	251	12.3
X-950-22	22	19.0	70	24	59	350	98	151	56	258	14.0









- Quenched and Tempered Alloy Steel.
- Manufactured in accordance with EN 1677-3.
- Manufactured in accordance with ASTM A952/A952M, DIN PAS 1061.
- Proof Load tested at 2.5 times the WLL with certification for each batch manufactured.
- Fatigue rated to 20,000 cycles at 1.5 times the WLL.
- Tempering temperature minimum 400°C
- Magnaflux crack detection is performed 100% on each batch.

» American Patent

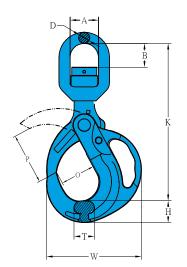
X-P950 For push lock replacement

### G-100 Clevis Grip Safe Locking Hook

Item No.	For Grade 100 Chain	WLL			Dime	ensions	(mm)			N.W.
	mm	tonnes*	A	Н	K	0	Р	Т	W	kg
X-951-10	10	4.0	12.1	31	153	49	71	27	137	1.9
X-951-13	13	6.7	15.5	39	203	64	80	34	174	4.1
X-951-16	16	10.0	19.1	47	244	78	114	39	212	7.1
X-951-20	20	16.0	24	55	312	92	127	54	251	12.7
X-951-22	22	19.0	24.2	59	304	98	151	56	258	14.1









- Quenched and Tempered Alloy Steel.
- Manufactured in accordance with EN 1677-3.
- Manufactured in accordance with ASTM A952/A952M, DIN PAS 1061.

YCKE

- Proof Load tested at 2.5 times the WLL with certification for each batch manufactured.
- Design Factor 4:1.
- Fatigue rated to 20,000 cycles at 1.5 times the WLL.
- Tempering temperature minimum 400°C
- Magnaflux crack detection is performed 100% on each batch.
- Built with ball bearing and enables full swivel feature under load.

» American Patent



For push lock replacement

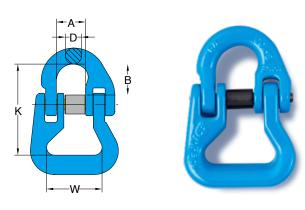
#### G-100 Swivel Grip Safe Locking Hook

Item No.	For Grade 100 Chain	WLL				Dime	nsions	(mm)				N.W.
	mm	tonnes*	Α	В	D	Н	К	0	Р	Т	W	kg
X-952N-10	10	4.0	41	35	16	31	226	49	71	27	137	2.4
X-952N-13	13	6.7	46	44	21	39	283	64	80	34	174	5.2
X-952N-16	16	10.0	61	50	23	47	347	78	114	39	212	8.4
X-952N-20	20	16.0	74	82	25	55	433	92	127	54	251	14.5
X-952N-22	22	19.0	97	96	33	59	476	98	151	56	258	20.4









- Quenched and Tempered Alloy Steel.
- At least 25% greater WLL than traditional G80 products.
- Manufactured in accordance with EN 1677- 1, PAS1061 and ASME B30.26.
- Certified by DGUV GS-OA-15-05.
- Proof Load tested at 2.5 times the WLL with certification for each batch manufactured.
- Design Factor 4:1.
- Fatigue rated to 20,000 cycles at 1.5 times the WLL.
- Tempering temperature minimum 400°C
- Magnaflux crack detection is performed 100% on each batch.

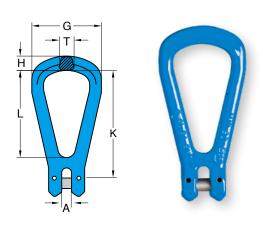
#### G-100 Web Sling Connector

Item No.	WLL		D	imensions (mr	n)		N.W.
	tonnes*	Α	В	D	К	W	kg
X-016-06	1.4	15	17	7	56	39	0.2
X-016-07	2.5	18	23	9	63	39	0.3
X-016-10	4.0	25	27	11	77	46	0.6
X-016-13	6.7	30	37	16	97	53	1.1
X-016-16	10.0	36	39	19	114	66	2.0
X-016-20	16.0	42	46	23	132	79	3.2
X-016-22	19.0	49	59	24	188	124	7.7









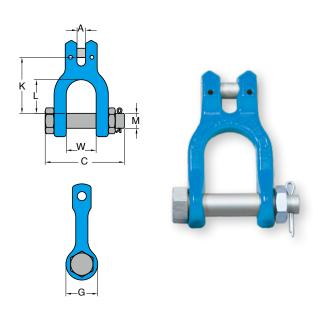
- Quenched and Tempered Alloy Steel.
- At least 25% greater WLL than traditional G80 products.
- Manufactured in accordance with EN 1677- 1 and ASME B30.26.
- Proof Load tested at 2.5 times the WLL with certification for each batch manufactured.
- Design Factor 4:1.
- Fatigue rated to 20,000 cycles at 1.5 times the WLL.
- Tempering temperature minimum 400°C
- Magnaflux crack detection is performed 100% on each batch.

### G-100 Clevis Master Link

Item No.	For Grade 100 Chain	WLL			Dimensi	ons (mm)			N.W.
	mm	tonnes*	A	G	Н	К	L	Т	kg
X-059-07	7,8	2.5	10	65	15	103	83	19	0.4
X-059-10	10	4.0	11	96	19	133	108	19	0.8
X-059-13	13	6.7	15	108	22	168	136	25	1.5
X-059-16	16	10.0	18	124	26	203	165	27	2.4







- Quenched and Tempered Alloy Steel.
- At least 25% greater WLL than traditional G80 products.
- Manufactured in accordance with EN 1677- 1 and ASME B30.26.
- Proof Load tested at 2.5 times the WLL with certification for each batch manufactured.
- Design Factor 4:1.
- Fatigue rated to 20,000 cycles at 1.5 times the WLL.
- Tempering temperature minimum 400°C
- Magnaflux crack detection is performed 100% on each batch.

### G-100 Clevis Shackle

Item No.	For Grade 100 Chain	WLL			Dim	ensions (	mm)			N.W.
	mm	tonnes*	Α	С	G	K	L	М	W	kg
X-066-07	7,8	2.5	10	81	34	60	36	16	32	0.4
X-066-10	10	4.0	12	94	40	78	48	20	34	0.8
X-066-13	13	6.7	15	121	44	98	64	22	50	1.4
X-066-16	16	10.0	18	140	55	112	67	28	60	2.5



#### **Accessories**

#### G-100 Coupling Pin & Sleeve Set.

for X-015



inch   mm   tonnes*     X-P015-06   7/32   6   1.4     X-P015-07   1/4 - 5/16   7   2.5     X-P015-10   3/8   10   4.0     X-P015-13   1/2   13   6.7     X-P015-16   5/8   16   10.0     X-P015-20   3/4   18.20   16.0     X-P015-22   7/8   22   19.0     X-P015-26   1   26   26.5     X-P015-32   1 1/4   32   40.0	Item No.	Size	Working Load Limit	
X-P015-07 1/4 - 5/16 7 2.5   X-P015-10 3/8 10 4.0   X-P015-13 1/2 13 6.7   X-P015-20 3/4 18,20 16.0   X-P015-22 7/8 22 19.0   X-P015-26 1 26 26.5		inch	mm	tonnes*
X-P015-10   3/8   10   4.0     X-P015-13   1/2   13   6.7     X-P015-16   5/8   16   10.0     X-P015-20   3/4   18,20   16.0     X-P015-22   7/8   22   19.0     X-P015-26   1   26   26.5	X-P015-06	7/32	6	1.4
X-P015-13   1/2   13   6.7     X-P015-16   5/8   16   10.0     X-P015-20   3/4   18,20   16.0     X-P015-22   7/8   22   19.0     X-P015-26   1   26   26.5	X-P015-07	1/4 - 5/16	7	2.5
X-P015-16   5/8   16   10.0     X-P015-20   3/4   18,20   16.0     X-P015-22   7/8   22   19.0     X-P015-26   1   26   26.5	X-P015-10	3/8	10	4.0
X-P015-20   3/4   18,20   16.0     X-P015-22   7/8   22   19.0     X-P015-26   1   26   26.5	X-P015-13	1/2	13	6.7
X-P015-22   7/8   22   19.0     X-P015-26   1   26   26.5	X-P015-16	5/8	16	10.0
X-P015-26   1   26   26.5	X-P015-20	3/4	18,20	16.0
	X-P015-22	7/8	22	19.0
<b>X-P015-32</b> 1 1/4 32 40.0	X-P015-26	1	26	26.5
	X-P015-32	1 1/4	32	40.0

#### Latch Kits.

for 8–044, 8–043, X–044, X–043



Item No.	Size				
	inch	mm			
8-P044-06	7/32	6			
8-P044-07	1/4 - 5/16	7			
8-P044-10	3/8	10			
8-P044-13	1/2	13			
8-P044-16	5/8	16.0			
8-P044-20	3/4	18,20			
8-P044-22	7/8	22			
8-P044-26	1	26			
8-P044-32	1 1/4	32			

#### G-100 Load Pin Kits

for X-026 , X-042 , X-043 , X-046

	Item No.	Size	•	Working Load Limit	
		inch	mm	tonnes*	
	X-P026-06	7/32	6	1.4	
	X-P026-07	1/4 - 5/16	7	1.5	
	X-P026-10	3/8	10	4.0	
all as a	X-P026-13	1/2	13	6.7	
	X-P026-16	5/8	16	10.0	
	X-P026-20	3/4	18,20	16.0	
	X-P026-22	7/8	22	19.0	

#### Trigger Kits For Grip Self Locking Hooks

For X-950, X-951, X-952N



Item No.	Size		Working Load Limit
	inch	mm	tonnes*
X-P950-10	3/8	10	4.0
X-P950-13	1/2	13	6.7
X-P950-16	5/8	16	10.0
X-P950-20	3/4	20,22	16.0





#### Trigger Kits for G80 and G100 Self Locking Hooks



Item No.	Size				
	inch	mm			
8-P025-06	7/32	6			
8-P025-07	1/4-5/16	7			
8-P025-10	3/8	10			
8-P025-13	1/2	13			
8-P025-16	5/8	16			
8-P025-20	3/4	18,20			
8-P025-22	7/8	22			
8-P025-26	1	26			
8-P025-28	1-1/1/8	28			

\*\*For G100 size 20mm: X-P025-20

#### New Trigger Kits for Self Locking Hooks size 20mm, 26mm, and 28mm after design change



G80 size 20mm						
Item No.	Size					
	inch mm					
8-P025T-20	3/4	18,20				
G80 and G100 size 26mm						
Item No.	S	ize				
	inch	mm				
8-P025T-26	1	26				
G80	) size 28m	m				
Item No.	S	ize				
	inch	mm				
8-P025T-28 1-1/8 28						

Index by Part No.


Product No.	Repair Kits No.
X-025-06	8-P025-06
X-025-07	8-P025-07
X-025-10	8-P025-10
X-025-13	8-P025-13
X-025-16	8-P025-16
X-025-20	X-P025-20
X-025-22	8-P025-22
X-025-26	8-P025T-26
X-025-28	8-P025-28
8-025-06	8-P025-06
8-025-07	8-P025-07
8-025-10	8-P025-10
8-025-13	8-P025-13
8-025-16	8-P025-16
8-025-20	8-P025T-20
8-025-22	8-P025-22
8-025-26	8-P025T-26
8-025-28	8-P025T-28




















# **INDEX**

	By Item. Number	
Item No.		Page
X-001	X-001 Welded Master Link	11
X-007	X-007 Welded Master Link Assembly	12
X-002	X-002 Welded Master Link	13
X-002W	X-002W Welded Master Link	14
X-006	X-006 Welded Master Link Assembly	15
X-006L	X-006L Welded Master Link Assembly	16
X-0080	X-0080 Welded Master Link	17
X-0081	X-0081 Welded Master Link Assembly	18
X-003	G-100 Forged Oblong Master Link	19
X-004	X-004 Welded Master Link	20
X-009	Grade 100 Lifting Chain	21
X-079	G-100 Eye Grab Hook	22
X-A04	G100 1 Single Leg Assembly	23
X-A05	G100 2 Leg Assembly	24
X-A06	G100 4 Leg Assembly	25
X-015	G-100 Connecting Link	26
X-025	Eye Self Locking Hook	28
X-026	Clevis Self Locking Hook	29
X-027	Swivel Self Locking Hook	30
X-027N	Swivel Self Locking Hook	31
X-019	Super Lock Hook	32
X-044	Eye Sling Hook	33
X-043	Clevis Sling Hook	34
X-173	Eye Hook	35
X-175	Swivel Hook	36
X-175N	Swivel Bearing Hook	37
X-047	Eye Foundry Hook	38
X-046	Clevis Foundry Hook	39
X-041	Eye Grab Hook	40
X-042	Clevis Grab Hook	41
X-0421	Clevis Grab Hook - Without Cradle	42
X-061	Clevis Clutch - Locking Type	43
X-069	Clevis Clevis Container Hook	44
X-950	Eye Grip Safe Locking Hook	46
X-951	Clevis Grip Safe Locking Hook	47
X-952N	Swivel Grip Safe Locking Hook	48
X-016	Web Sling Connector	49
X-059	Clevis Master Link	50
X-066	Clevis Shackle	51

By Product Name	
Product No.	Page
Clevis Self Locking Hook	29
Clevis Sling Hook	34
Clevis Foundry Hook	39
Clevis Grab Hook	41
Clevis Clutch - Locking Type	43
Clevis Grip Safe Locking Hook	47
Clevis Master Link	50
Clevis Shackle	51
Eye Self Locking Hook	28
Eye Sling Hook	33
Eye Foundry Hook	38
Eye Grab Hook	40
Eye Grip Safe Locking Hook	46
Eye Hook	35
G-100 Forged Oblong Master Link	19
G-100 Eye Grab Hook	22
G100 1 Single Leg Assembly	23
G100 2 Leg Assembly	24
G100 4 Leg Assembly	25
G-100 Connecting Link	26
Grade 100 Lifting Chain	21
Swivel Self Locking Hook	30
Swivel Self Locking Hook	31
Super Lock Hook	32
Swivel Grip Safe Locking Hook	48
Web Sling Connector	49
X-001 Welded Master Link	11
X-007 Welded Master Link Assembly	12
X-002 Welded Master Link	13
X-002W Welded Master Link	14
X-006 Welded Master Link Assembly	15
X-006L Welded Master Link Assembly	16
X-0080 Welded Master Link	17
X-0081 Welded Master Link Assembly	18
X-004 Welded Master Link	20
X-0421 Clevis Grab Hook - Without Cradle	42
X-173 Eye Hoist Hook	35
X-175 Swivel Hoist Hook	36
X-175N Swivel Bearing Hoist Hook	37





## **YOKE INDUSTRIAL CORP.**

#39, 33rd Road,

Taichung Industrial Park,

Taichung 407,

TAIWAN

Tel : +886-4-2350-8088

Fax : +886-4-2350-1001

E-mail: info@mail.yoke.net

### www.yoke.net

